

NOTES:

CUSTOMER TO SUPPLY AND FIT THE FOLLOWING:

- 1. ADEQUATE BASE FOR PLANT CDE TO SUPPLY CIVIL DRAWINGS UPON LAYOUT APPROVAL
- 2. RAMP DESIGN AND INCLINE TO SUIT CUSTOMER LOADING ARRANGEMENTS.
- 3. TOP UP WATER, POTABLE WATER AND ELECTRICAL POWER TO THE WASH PLANT CONTROL PANEL.
- 4. COLOUR SCHEME BLUE (RAL 5015) & WHITE (RAL 9016).
- 5. FILTER PRESS ENCLOSURE INCLUDING FLOOR SECTION AND ACCESS STEPS AS HIGHLIGHTED ABOVE.



Ballyreagh Industrial Estate, Sandholes Road, Cookstown, Co. Tyrone, N. Ireland, BT80 9DG TEL: 10281 8676 7900, FAX: 102818676 1414

NAME: 80TPH C&D RECYCLING WASH PLANT

CLIENT: RUTTLE GROUP SITE: CHORLEY

JOB: SP1145 DRWN BY: DAVID BARBOUR DATE: 30/03/20 DRWG NO: E466225 APP BY: CIARAN HEGARTY DATE: 30/03/20 EXT NO: [466225 SEALE: 1:250@A3 SHEET: 1 OF 2 SIZE: A3

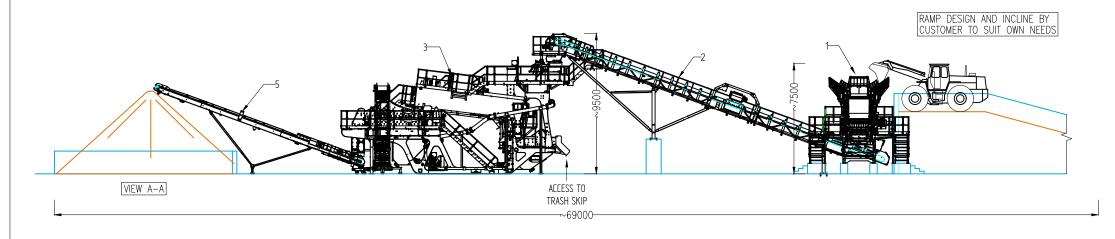
Copyright notification.
This draving was prepared by the staff of CDE Global Limited and the copyright in the drawing Land the Unregistered Design Right in the designs of it arcitice depicted belong to the company. All rights conferred by the law including rights under international copyright conventions are reserved to the Company. The drawing any class incorporate information which is confedential to the Company. Reproduction of the drawing and the design depicted in the drawing and not be underliked without the prior written consent of the Company, Similarly the information contained in the drawing must not 902PT, CDE Global Limited.

ITEM	QTY	NAMES, DESIGNATION, MATERIAL ETC. REFERENCE			
1	1	1 R4500 PRIMARY FEEDER CDE SUPPLY			
2	1	1 S2310 FEED CONVEYOR CDE SUPPLY			
2A	1	OVERBAND MAGNET CDE SUPPLY			
3	1	AGGMAX 83SR CDE SUPPLY			
4	1	1 EVOWASH B.50.40.100.22 CDE SUPPLY			
5	5	5 M1565 MOBILE STOCKPILE CONVEYOR CDE SUPPLY			
6A	1	A400 AQUACYCLE	CDE SUPPLY		
6В	1	1 12m CONTROL CABIN c/w P40 FLOCSTATION CDE SUPPLY			
7	1	200m3 INSITU CONCRETE WATER TANK	CUSTOMER SUPPLY		
7A	1	STATIC SCREEN FOR ORGANICS	CDE SUPPLY		
7B	1	WATER RECIRCULATION PUMP	CDE SUPPLY		
8	1	200m3 INSITU CONCRETE SLUDGE BUFFER TANK	CUSTOMER SUPPLY		
8A	1	AGITATOR	CDE SUPPLY		
8B	1	INSITU CONCRETE POTABLE WATER TANK	CUSTOMER SUPPLY		
9A	1	GHT1500 P13 FILTER PRESS	CDE SUPPLY		
9В	1	FILTER PRESS FEED PUMP	CDE SUPPLY		
9C	1	FILTER PRESS CLOTH WASH PUMP	CDE SUPPLY		

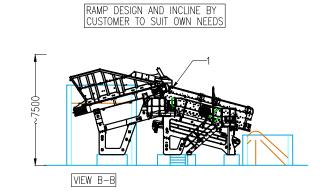
CUSTOMER SUPPLY

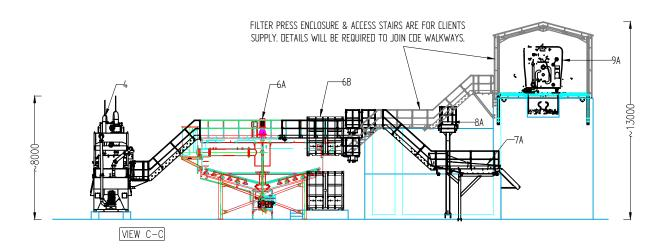
10 3 SKIP (METAL/TRASH/ORGANICS)

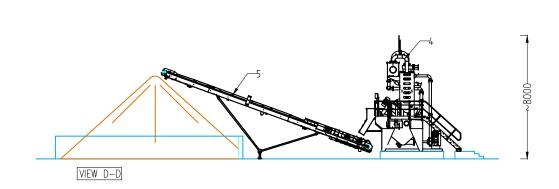
Rev	Rev Notes	Date	Initials
В	REPOSITION OF EVOWASH, A400, WATER & CLOTH WASH PUMPS	27/03/2020	DCB



THIRD ANGLE PROJECTION.







NOTES:

CUSTOMER TO SUPPLY AND FIT THE FOLLOWING:

- 1. ADEQUATE BASE FOR PLANT CDE TO SUPPLY CIVIL DRAWINGS UPON LAYOUT APPROVAL
- 2. RAMP DESIGN AND INCLINE TO SUIT CUSTOMER LOADING ARRANGEMENTS.
- 3. TOP UP WATER, POTABLE WATER AND ELECTRICAL POWER TO THE WASH PLANT CONTROL PANEL.
- 4. COLOUR SCHEME BLUE (RAL 5015) & WHITE (RAL 9016).
- 5. FILTER PRESS ENCLOSURE INCLUDING FLOOR SECTION AND ACCESS STEPS AS HIGHLIGHTED ABOVE.

CDE

Ballyreagh Industrial Estate, Sandholes Road, Cookstown, Co. Tyrone, N. Ireland, BT80 90G TEL: 10281 8676 7900, FAX: 102818676 1414

www.tdegrobat.com					
NAME:	E: 80TPH C&D RECYCLING WASH PLANT				
CLIENT:	RUTTLE GROUP				
SITE:	CHORLEY				
JOB:	SP1145		DRWN BY: DAVID BARBOUR DATE: 30/03/20		
DRWG NO	: E466225	revision: B	APP BY: CIARAN HEGARTY DATE: 30/03/20		
EXT NO:	C466225		SCALE: 1:250@A3 SHEET: 2 OF 2 SIZE: A3		

pit notification.

Winny user presented by the staff of CEE Global limited and the copyright in the drawing fond the Unregistered Design Right in the design clearly the Company All rights conferred by the low including rights under international copyright conventions are reserved by the Company of the company of the company of the design design and the desi